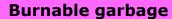
●Three Trash Separation Rules

- 1 Follow classification guidelines.
- 2 Put sorted trash at designated
- ③ Put sorted trash out on designated days and times.

≪reference about garbage out≫ **OTowada City, City Planning Support ☎**51-6726 **Division OTowada Regional Union Office T**28-2654



Pickup days differ for each district. Please check the schedule.





Recyclable wastes

Pickup days differ for each district. Please check the schedule.

Empty and wash cans

Cans











toothpastes,

cosmetics



Stained plastic bottles or

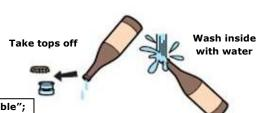
boxes

Glass **Bottles**





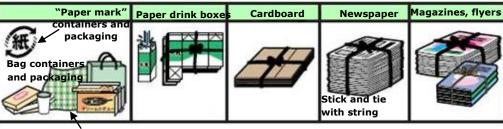
Bottles have different 'parts': corks are "burnable"; metal bottle caps are "cans"; plastic tops and labels are "plastics".



Stained bottles are "unburnable".

Paper

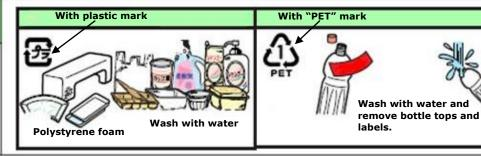




★Put only paper containers and packaging in bag for recyclables.

Plastics





Unburnable Trash

XPickup days differ for each district. Please check the schedule.

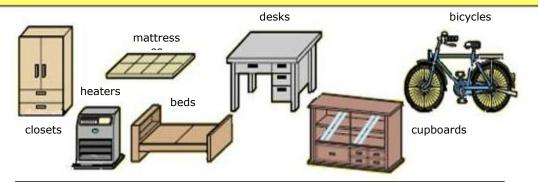




Trash not disposable at collection point

Trash deliverable to a dump

Large
articles that
do not fit in
designated
sacks.

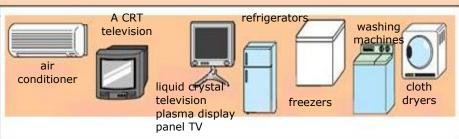


For a fee, the city may pick up certain articles. Please make arrangements at the reception counter of the Development Department at City Hall.

Indisposable wastes

air conditioner
TVs
refrigerators
freezers
washing
machines
cloth dryers

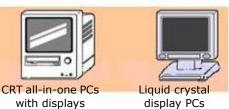
The recycling law requires that certain home appliances be returned to retail distributors.



Computers and monitors

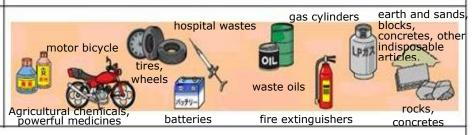
PCs may be able to recycle by each manufacturer, cannot dispose on your own. Please get contact to distributors of yours or the





Dangerous items (indisposable articles) Please contact the place of purchase or a waste disposal company.

manufacturer



Industrial wastes

Please contact an industrial waste service company for construction waste, agricultural plastic, and other plastic waste.